
## Algiers Ferry Terminal Renovation Project Schematic Design Review June 2024



- Presentation:
  - Algiers Ferry Terminal Renovation Project Overview
  - Project Timeline
  - March 2024 Listening Sessions Summary
  - Current Phase
  - Schematic Design Overview
- Discussion: Design Review and Feedback





## **Algiers Ferry Terminal Renovation: Overview**

## **Project Scope:**

- Renovate and modernize ferry ramp
- Renovate and modernize terminal
- Develop vision for the uses within terminal
- Add offices spaces for Marine operations
- Renovate Algiers Ferry Maintenance Building
- Paired with project to replace Algiers ferry barges

Budget: \$9.7 Million (FTA + Local)

www.norta.com/algiers-ferry-terminal-renovation





**Algiers Ferry Terminal Renovation Project Timeline** 





## Algiers Ferry Terminal Renovation: March 2024 Listening Session Summary

### **Top Responses:** Algiers Terminal today

- Poor information and signage
- Lacks public restrooms
- No ADA access to ferry
- Lack of commercial uses
- Limited parking

### Future vision for the terminal:

- Information, signage, wayfinding
- Retail/Concessionaire opportunities
- Performance/Event /Community Space
- Public Restrooms
- Public Art/Exhibits

Listening session responses directed the schematic design development.







Listening Session 1: Algiers Library

istening Session 2: Ferry Termina

## **Algiers Ferry Terminal Renovation: Listening Sessions**

## **Current Phase:**

Schematic Design has been completed and the RTA is holding public outreach sessions to show the design and receive feedback.

The designs are also posted on the website along with an online feedback form.



#### **Current Projects**

Home / Current Projects / Algiers Ferry Terminal Renovation



#### **Algiers Ferry Terminal Renovation**

The Algiers Ferry Terminal Renovation Project will result in an updated ferry terminal in Algiers Point that me transit riders and ferry operators, and benefits the Algiers community. A project to replace the Algiers ferry ba place on a similar timeframe to improve operational reliability.

## **Upcoming Meetings:**

#### **1. June 17<sup>th</sup>, 2024** 4pm – 6:30PM Algiers Regional Library

**2. June 20<sup>th</sup>, 2024** 11AM – 12PM Virtual

**3. June 24<sup>th</sup>, 2024** 5:30PM – 6:30PM Virtual

#### Visit <u>www.norta.com/algiers-ferry-terminal-renovation</u> for more information



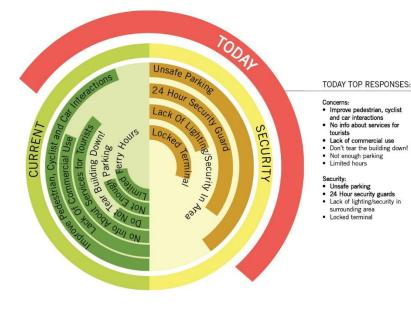


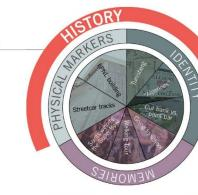












HISTORY TOP RESPONSES

Identity:

"Algerines"

Physical Markers:

Memories:

Streetcar tracks

· Going to school

• Walking tour

· Algiers: Tunisberg

Cut bank vs. Point bar

· LP&L building in old firehouse

· Saints winning the Super Bowl



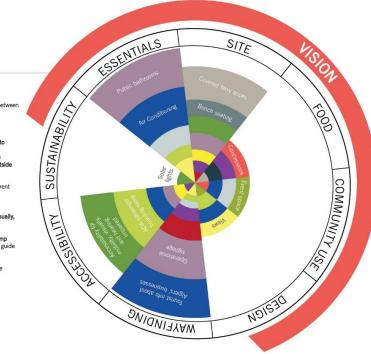
#### VISION TOP RESPONSES

Food:

inside building

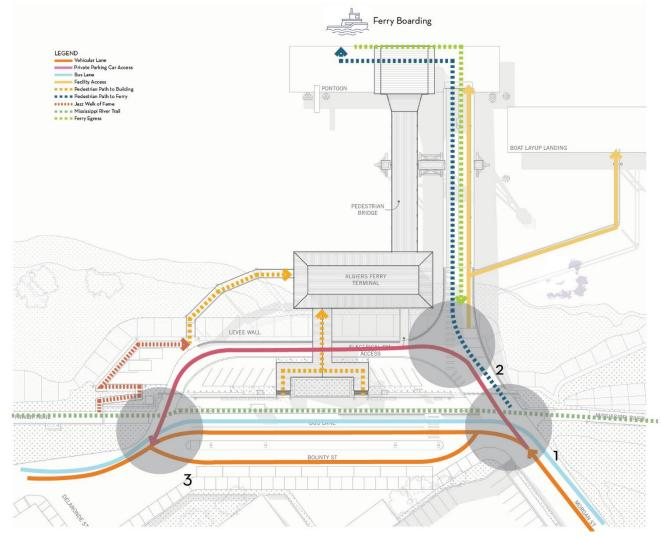
#### DesignHighlight views Transit Essentials: · Public bathrooms · Air conditioning Public art · Seating inside · Create a natural transition between RTA Ticket vending the ferry and neighborhood Water fountain · Historic building Wayfinding: • Tourist info and wayfinding to

- Transit Site: Covered ferry access Algiers businesses · Bench in waiting area
- Improve operational signage · Green space near terminal · Covered bicycle parking · Clear signage inside and outside
- · More vehicular parking Cork board for fliers · Landscape/native plants
  - Algiers history · QR Code for history in different
  - languages
- Concession stands · Local pop up or small business
  - Accessibility: · Accessibility for mobility, visually,
- and hearing impaired Old German cafe Sparado's
- Better site access · Commercial restaurant inside ADA passenger boarding ramp
- · ADA continuous handrail to guide Community Uses:
- · Event space rental all the way to ferry
- · Farmer's market Internet access Zumba & Yoga popups
- · Access that does not require elevator or escalator · Community meeting space
  - Sustainability: Solar lighting



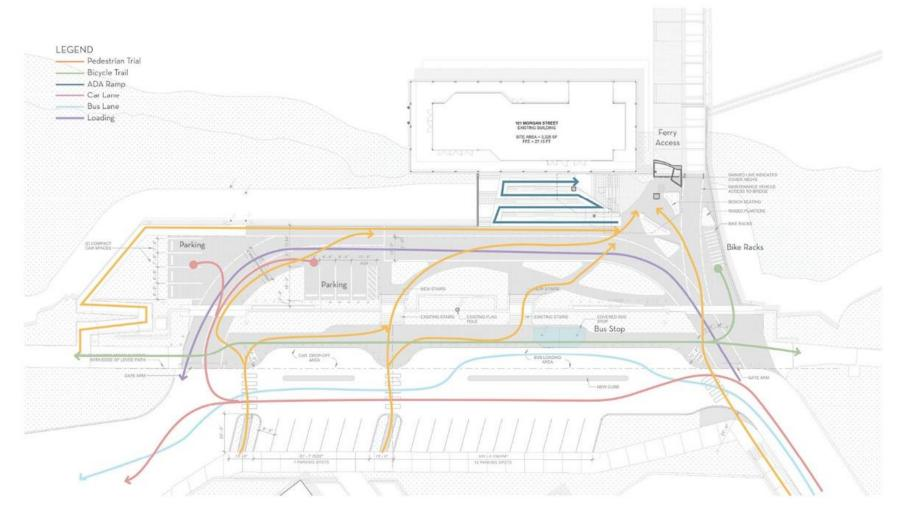


# Site and Circulation – Opportunity Zones



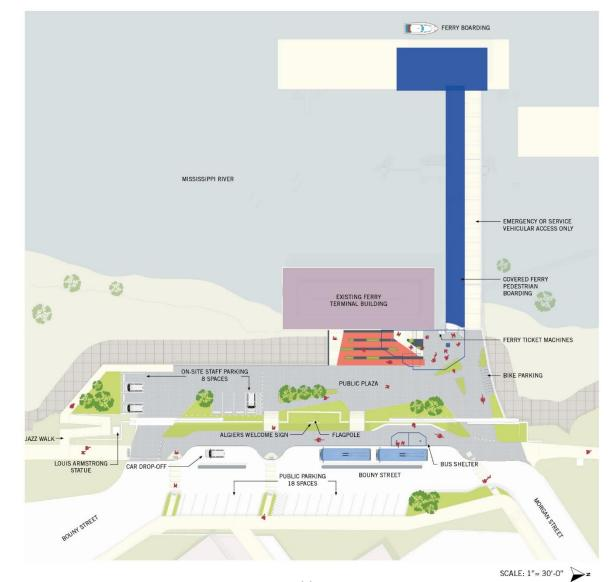


# Site and Circulation – Circulation Diagram











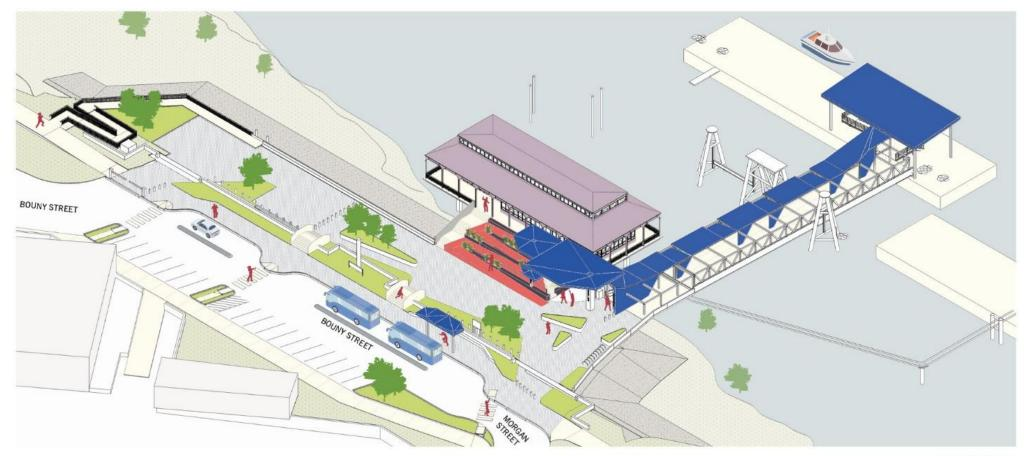




SCALE: 7/32" = 1'-0"



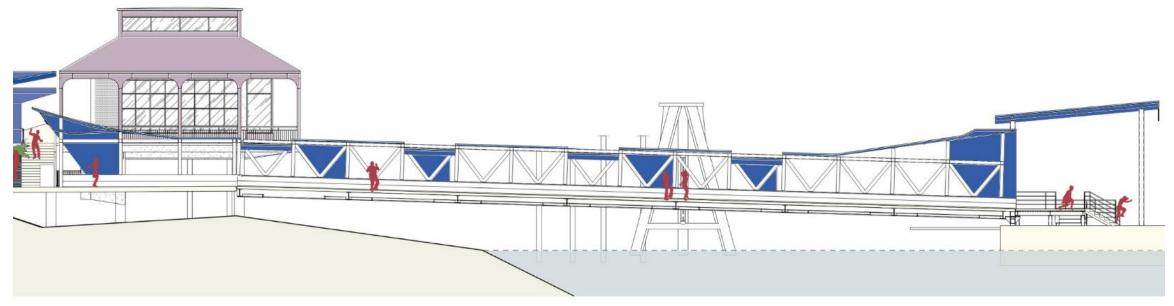




NOT TO SCALE



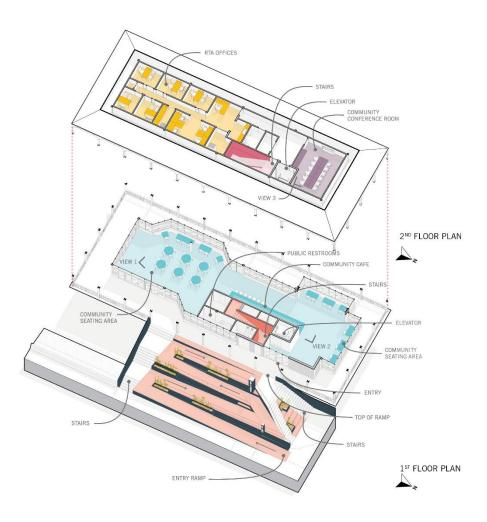




SCALE: 7/32" = 1'-0"

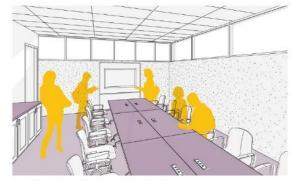








1. CAFE VIEW



3. CONFERENCE ROOM VIEW



2. ENTRY VIEW

